



Technical Data Sheet

Version 21 Current as of: 18/03/25

BAL40

Product Description

InsulRoof® is a long-spanning insulated roof panel that features a corrugated roof profile and a pre-finished steel ceiling lining encased in Bondor's new proprietary dual layered insulating core technology comprising of EPS-FR and PUR.

This all-in-one roofing solution is manufactured using Australian-made BlueScope® COLORBOND® steel for durability and is ideal for a variety of applications including housing, multi-residential, commercial and industrial roofing applications where a corrugated roof profile is desired.

SupaCore® is a proprietary and world-first insulating core technology developed by Bondor® to deliver dual layers of high performance insulation and bonding strength.

Panel Properties						
Panel Thickness (mm)	50	75	100	125	150	200
Typical Mass (kg/m²)	11.6	11.9	12.3	12.6	13.0	13.7
SL Grade Declared λ (W/m.K) at 23°C	0.042	0.042	0.042	0.042	0.042	0.042
SL Grade Declared R-value (m²K/W) at 23°C	1.40	2.00	2.60	3.20	3.80	5.05
SL Grade Total R-value (m²K/W) at 15°C (Winter)	1.61	2.23	2.85	3.48	4.10	5.35
SL Grade Total R-value (m²K/W) at 30°C (Summer)	1.58	2.17	2.77	3.36	3.96	5.14
Note: The Declared R-value is at 23°C in accordance with AS/NZS 4859.1:2018 & AS/NZS 4859.2:2018.						

Span Table

NON-CYCLONIC REGION A&B (ROOF APPLICATIONS ONLY)

SL Grade EPS-FR Core / 0.42 Hi-tensile External / 0.6mm Internal Steel Skins. Maximum uniformly distributed ultimate wind load (kPa) for the given span:

Single Span, wind pressure acting outwards							
Span (mm)	Panel Thickness (mm)						
	50	75	100	125	150	200	
1500	4.76	6.32	8.52	9.28	11.17	15.48	
2700	2.69	3.11	4.27	5.46	6.66	9.09	
3900	1.42	1.83	2.57	3.14	3.72	4.86	
5100	-	-	1.55	1.88	2.22	2.89	
6300	-	-	1.05	1.27	1.49	1.93	
7500	-	-	-	0.93	1.08	1.40	
8700	-	-	-	-	0.83	1.07	

Multi-span, wind pressure acting outwards							
Span (mm)	Panel Thickness (mm)						
	50	75	100	125	150	200	
1500	3.83	5.70	7.57	9.43	10.09	10.10	
2700	2.17	3.21	4.25	5.28	5.65	5.66	
3900	1.53	2.25	2.97	3.69	3.94	3.95	
5100	-	-	2.01	2.45	2.89	3.05	
6300	-	-	1.35	1.64	1.93	2.49	
7500	-	-	-	1.19	1.39	1.80	
8700	-	-	-	-	-	1.37	





Core	EPS-FR (Expanded Polystyrene with fire retardant) PUR (Polyurethane Foam)
Width (cover mm)	1000
Thickness (mm)	50, 75, 100, 125, 150, 200
Length	Up to 12m (check for availability)
External Material	0.42mm G550 AM100 COLORBOND® steel
External Finishes	Corrugated
Exterior Colour Options	Classic Cream [™] , Surfmist®, Paperbark®, Shale Grey [™] , Dune®, Pale Eucalypt®, Manor Red®**, Basalt®^, Woodland Grey®^**, Zincalume [™]
Internal Material	0.6mm G300 AM100 COLORBOND® steel
Internal Finishes	Plain, VJ
Interior Colour Options	Classic Cream™, Surfmist®
Pitch	5 degree minimum
Paint System	AS/NZS 2728 & AS 1397
Acoustic Properties	Rw 23 - 24 depending on thickness
Material Group Numbers	Group 1 & 2
Bushfire Attack Level	BAL-40 (All exposed core to be covered with flashing)
Fire Hazard Properties	AS/NZS 1530.3
Ignitability Index	0
Spread of Flame Index	0
Heat Evolved Index	0
Smoke Index	1
SMOGRA _{RC}	< 100

^{**} Limited availability.

^ Darker colours warranted for use in limited regions. Check with your local InsulRoof® dealer for more information

The technical information contained in this document cover a breadth of applications where InsulRoof® may be used, which may be outside the scope of our Codemark certificate. Data specific to CodeMark certification can be found on InsulRoof®'s CoC CM40235

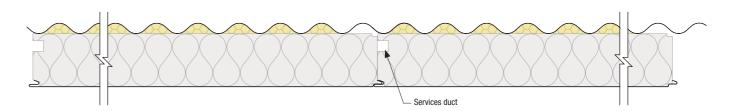
- 1. Extended span tables including Region C&D, single span and multi-span wind pressure acting inwards are also available. Refer Bondor®.
- 2. Fixing with 4x 14g tek screws (or equivalent) per panel at minimum every 3rd corrugation are required. Boxes shaded grey indicate fixings to be 7x 14g tek screws (or equivalent) per panel at minimum every 2nd corrugation.
- 3. Pressures specified are for wind gusts only per AS/NZS 1170.2.
- Deflection limit of span/150 applies, and in accordance with Serviceability Limit State criteria per AS/NZS 1170.0 TABLE C1.
- 5. Self weight of the panel has been allowed for, plus an allowance of up to 25kg/m² for light duty fittings (lights, etc.). No other dead loads permitted.
- 6. Non-trafficable maintenance access (concentrated load) of 140kg on any span has been
- 7. Distributed live load of 0.25kPa (as per AS/NZS 1170.1) has been allowed for. Bondor® tests comply with details outlined in AS 4040.0, AS 4040.1, AS 4040.2, AS 4040.3, AS 1562.1 and AS/NZS 1170.1.



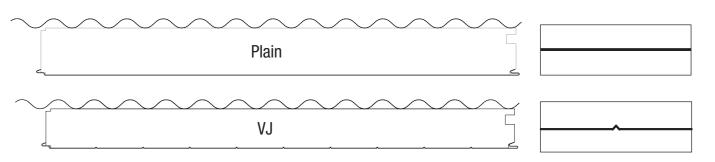


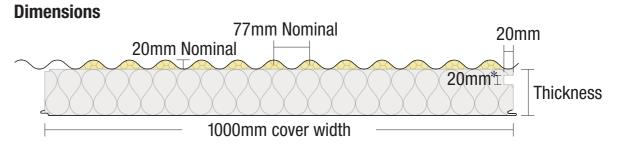
Technical Data Sheet

Joint



Profiles





^{*} Services ducts 30x30mm are available for panel thicknesses 150-200mm

Bondor® National Network

BRISBANE / EXPORT **MELBOURNE** SYDNEY 103 Ingram Road 6 Dunmore Drive 49 - 53 Newton Road Acacia Ridge QLD 4110 Truganina VIC 3029 Wetherill Park NSW 2164 T: 07 3323 8500 T: 03 8326 8000 T: 02 9609 0888 F: 07 3323 8501 F: 03 8326 8099 F: 02 9729 1114 LAUNCESTON PERTH ADELAIDE 17 Gauge Circuit 70 - 72 Rundle Road 7 Connector Park Drive Canning Vale WA 6155 Salisbury South SA 5106 Kings Meadows TAS 7249 T: 08 9256 0600 T: 08 8282 5000 T: 03 6335 8500 F: 08 9256 0620 F: 08 8282 5099 F: 03 6335 8544

To connect to your nearest Bondor® branch simply call 1300 300 099 or visit www.bondor.com.au

Metecno Pty Limited. ABN 44 096 402 934. The manufacturer reserves the right to change the specification without notice. Bondor®, BondorPanel® CoolRoof®, DesignerWall®, EconoClad®, Equideck®, Equititt®, Equititt FlameGuard®, Equitit FlameGuard® Plus, InsulLiving®, InsulRoof®, InsulWall® LuxeWalle, Metecnoe, Metecnolnspire, Metecnotassete, MetecnoPanele, MetecnoSpane, MetecnoTherme, SecureLape, SolarSpane, SolarLape are trademarks of Metecno Pty Ltd. BlueScope, COLORBOND® Intramax™ and colour names are trademarks of BlueScope Steel Limited. The colours shown in this publication have been reproduced to represent actual product colours as accurately as possible. However, given printing limitations, we recommen checking your chosen colour against an actual sample before placing orders. This advice is of a general nature only. Designers must provide for adequate structural performance and other Building Code requirements. This information is subject to change. Refer to Bondor® website for latest version. Consult Bondor® for your application. BON0126 Tech Data Sheets v21 18/03/2025



Leaders in Thermal & Architectural Building Solutions